OUTCOMES REPORT



Nevada Governor's Office of Science, Innovation and Technology

OUTCOMES REPORT



About the E-rate Program

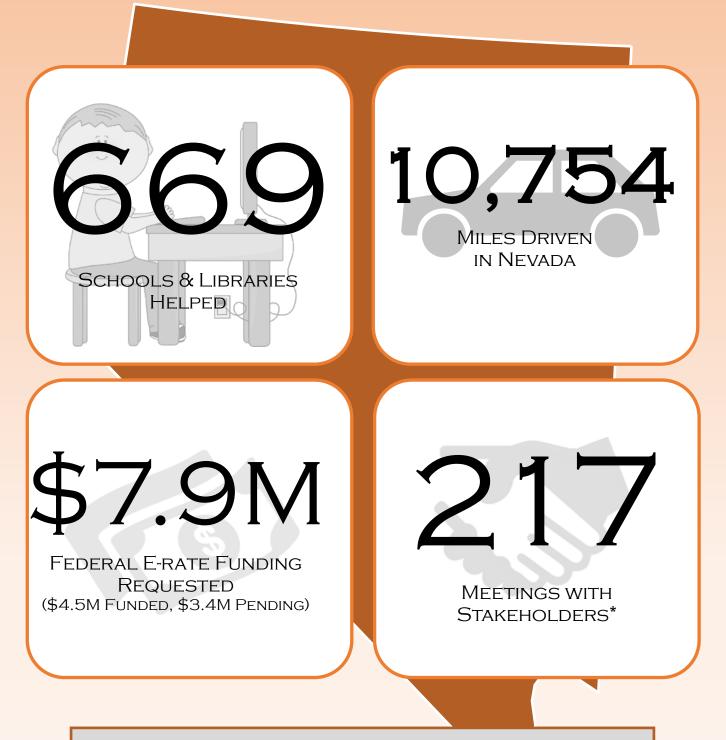
E-rate is a discount/reimbursement program for broadband and telecommunications services for schools and libraries (applicants). Discounts for applicants range from 20 to 90 percent based on the level of poverty and rural or urban status. Nevada public school districts on average receive a 70% discount rate.

The Office of Science, Innovation and Technology (OSIT) has contracted consultants from E-rate Central, a national leader in E-rate consulting, to engage Nevada schools and libraries to ascertain needs, provide customized consulting, assist with internal and external network design, and provide tailored application assistance in order to increase the amount of federal E-rate funding applied for and received.

As part of the Connect Kids Initiative, Nevada is making an investment of \$2 million for an E-rate state matching fund to provide an additional 10% funding for special construction build-out costs associated with high-speed broadband deployment. The State will leverage this fund to draw down a dollar-for-dollar additional match in federal E-rate dollars, potentially resulting in up to \$18 million additional federal E-rate dollars in Nevada.

OUTCOMES REPORT



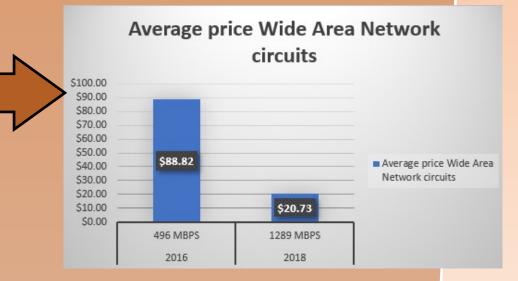


*Meetings include face to face meetings, video conferences, and webinars

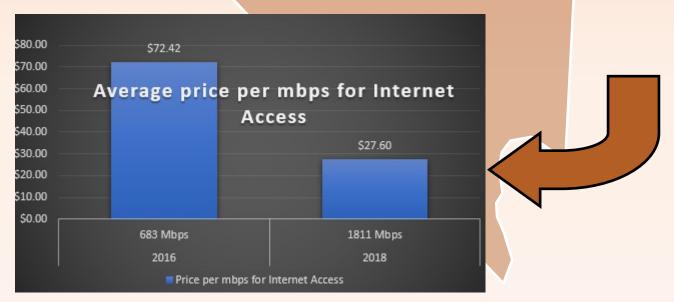
OUTCOMES REPORT



PRICE PER MBPS FOR WAN CIRCUITS HAS DECREASED 74% WHILE SPEEDS HAVE INCREASED 250%



APPLICANTS REALIZED AN AVERAGE INCREASE IN INTERNET SPEEDS OF ABOUT 3X WHILE REDUCING PRICES BY OVER HALF



OUTCOMES REPORT



New Fiber Deployment

330,557

Feet of new fiber-optic cable Funded

265%

INCREASE IN BANDWIDTH SPEED

\$1.8M

E-rate Funding for New Fiber Deployment \$242,977.30 State Match Funded to-date

Feet of new fiber, federal and state funding statistics includes new fiber construction projects for FY 2017 and FY 2018. Increase in bandwidth speed compares FY 2016 to FY 2018 data. All data is based on committed FCC Forms 471.

OUTCOMES REPORT



2018 E-rate Fi	unding by City
City	E-rate Funding To-Date
AMARGOSA VLY	\$6,479.46
BATTLE MTN	\$4,834.08
CARSON CITY	\$235,700.77
DYER	\$51,918.56
ELKO	\$344,835.96
ELY	\$169,680.00
EUREKA	\$119,959.68
FALLON	\$59,323.99
HAWTHORNE	\$14,390.40
HENDERSON	\$273,920.17
LAS VEGAS*	\$369,926.27
LOVELOCK	\$34,560.00
MINDEN	\$76,864.02
NIXON	\$45,823.76
NORTH LAS VEGAS	\$68,971.78
PAHRUMP	\$302,028.80
PANACA	\$81,228.74
RENO	\$717,445.64
TONOPAH	\$15,931.96
VIRGINIA CITY	\$50,252.72
WINNEMUCCA	\$78,053.14
YERINGTON	\$1,468,763.68
Grand Total	\$4,590,893.58*

*Three applicants in Las Vegas have \$3.4M in pending funding. Funding includes wide area network circuits, Internet circuits, network equipment and management and maintenance of eligible network equipment.

OUTCOMES REPORT



LIBRARY PARTICIPATION

INCREASE IN LIBRARY

DISTRICT PARTICIPATION

40% 860%

INCREASE IN BANDWIDTH SPEEDS

5%67**REDUCTION IN PRICE**

PER MBPS

LIBRARY BRANCHES **RECEIVING E-RATE** FUNDED SERVICES

OUTCOMES REPORT



Funding Year	Committed E-rate Funds
2016	\$5,451,476.45
2017	\$6,419,616.44
2018*	\$4,590,893.58
Grand	
Total	\$16,461,986.47

SINCE THE INCEPTION OF THE E-RATE PROGRAM IN 1998, NEVADA HAS DRAWN DOWN \$147,331,362

*2018 funding decisions are on-going. There is \$3.4M as yet unfunded for FY 2018. Committed amounts represent only Internet and Wide Area Network requests. They do not include other eligible E-rate services or equipment.